







Investor Presentation Q2 / H1 FY 24

November 2023



AGENDA













Integrated and diversified conglomerate in areas of sugar, ethanol and engineering



Located strategically in sugarcane-rich western and central belt of Uttar Pradesh



Among the Top 3 sugar manufacturers in India & a leading supplier for ethanol



Dominant market player in the engineered-to-order turbo gearbox industry



Efficient, sustainable and complete water/wastewater treatment solutions provider, across the water cycle

BUSINESS OVERVIEW





7 FSSC 22000 certified sugar

- plants in U.P., India
- 335K+ farmer associates
- 2,10,000+ Hectare area under Sugarcane
- Multi-grade Large, Medium and Small White Crystal Sugar, Refined Sugar, Raw Sugar (for export based on market dynamics)
- Pharmaceutical-grade Sugar
- Refined sugar 60% of overall portfolio fetching higher realisations
- 6 power generation plants with ~104.5 MW grid capacity



- State-of-the-art alcohol producing facilities with capacity of 660 KLPD
- Flexibility of feedstock and product mix
- Products include Fuel-Grade Ethanol, Extra Neutral Alcohol (ENA), Rectified Spirit
- Overall capacity to be further expanded to 1110 KLPD



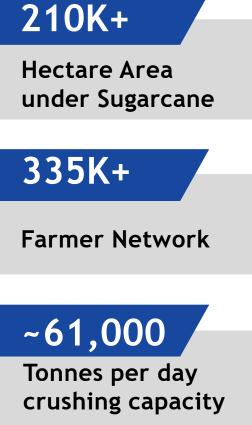
- 3 business segments Gears, Defence, Built to Print
- 12,000+ high speed gearbox installations globally
- Among the largest engineered to order turbo gears manufacturers
- Unmatched world-class delivery time, reputation for reliability & product excellence
- Our Defence Portfolio: Propulsion Gearboxes and other critical gearboxes, Critical Turbo and Motordriven Pumps, Gas Turbine Generators for auxiliary power, Fin Stabilisers, Propulsion system integration, propulsion Shafting



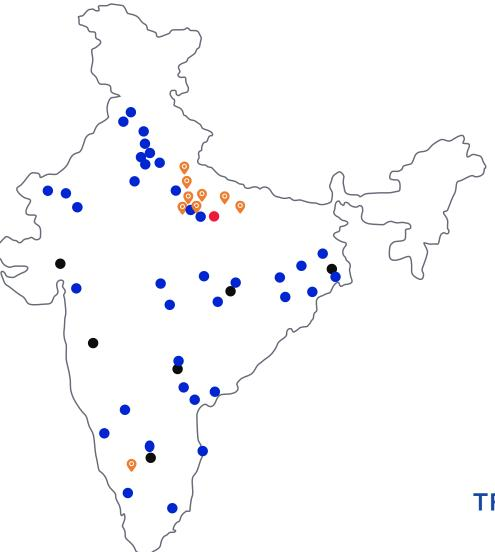
WATER SOLUTIONS

- Leading solutions provider for efficient water management for industrial/municipal/ urban applications
- 12,000+ Million Litres Per Day (MLD) of water treated
- Full range of innovative water/wastewater treatment solutions across all major water usage segments
- Customised, sustainable EPC solutions/services
- Efficient total water management across the water cycle

OUR PAN-INDIA FOOTPRINT



Note: Map for representation purpose and not to scale





TEIL FACILITIES

- TRIVENI WATER PROJECTS
 - OUR SERVICE LOCATIONS •

FOUNDING PRINCIPLES





ETHICS

- Professional and transparent business practices
- Strong focus on Environmental, Social and Governance (ESG)



SUSTAINABILITY

- Leadership in all our business lines with sustainability at the core
- Enabling Environmentally responsive operations



PRODUCT QUALITY

- Best in class manufacturing
- Internationally benchmarked on quality standards



TECHNOLOGY

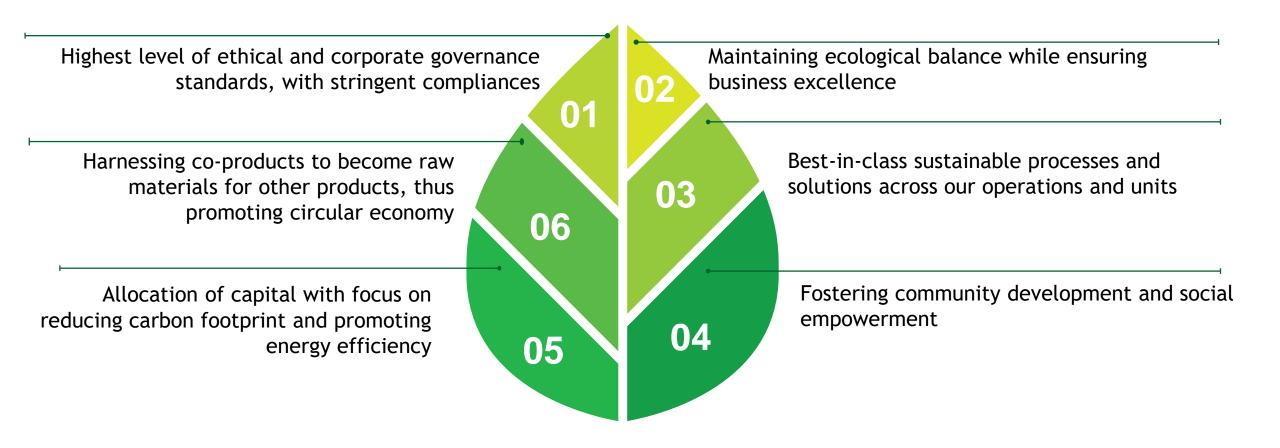
- Consistent R&D of technology to surpass customer needs
- Experienced team with an Innovation forward mindset



- Sustainable solutions that create a high degree of value for our customers
- Strong networks in place to enable smooth business operations

ESG PRINCIPLES





OUR ESG DRIVEN APPROACH TO BUSINESS



ENVIRONMENTAL



- Environment conservation is a key element of our ESG focus.
- We strive to go beyond compliance to address the various risks that threaten the natural eco-system.
- We are cognisant of the importance of sustainable sourcing as a key driver of our environmental sustainability journey.

SOCIAL



- Along with sustained economic performance, we believe in the importance of social stewardship.
- It is our continuous endeavour to strengthen our social relationships, including those with our customers, employees and the communities around our operations, to make a positive difference to their lives.

GOVERNANCE



- We have in place a robust corporate governance framework.
- The framework is centred around the principles of integrity, transparency, fairness, responsibility and ethics.





5-YEAR HIGHLIGHTS



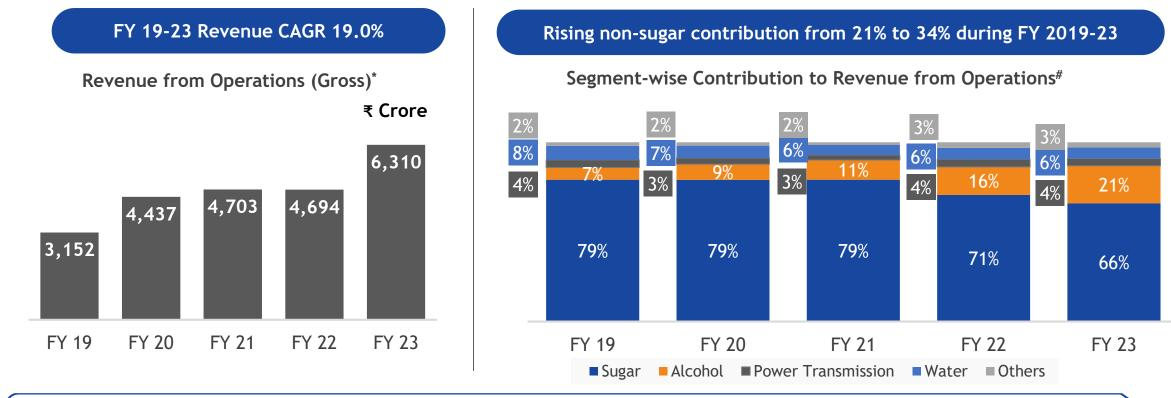
Well Diversified and Growing Revenues	 FY 19-23 Gross Revenue CAGR 19.0% Rising revenue contribution from non-sugar business from 21% to 34% during FY 2019-23
Progressively improving profitability	 FY 19-23 PBIT CAGR 17.5% Sugar contribution progressively reducing; from 66% in FY 2020 to 49% in FY 2023
Strong balance sheet position	 Improved leverage and cost of funds over the 5-year period ICRA reaffirmed Long Term Credit Rating of AA (Stable) in Mar 2023
Consistent focus on returns	 Long history of returning cash through combination of dividend and buybacks In FY 23, Buyback of ₹ 800 crore and Final Dividend of 325% per equity share distributed
FY 23 - a year of many milestones	 Record sugarcane crush, record turnover across all businesses Healthy financial and operational metrics Buyback of ₹ 800 crore following monetisation of Triveni Turbine Limited stake

FY 23 has further solidified our long-term history of financial & operational excellence

COMPANY OVERVIEW

WELL DIVERSIFIED AND GROWING REVENUE BASE





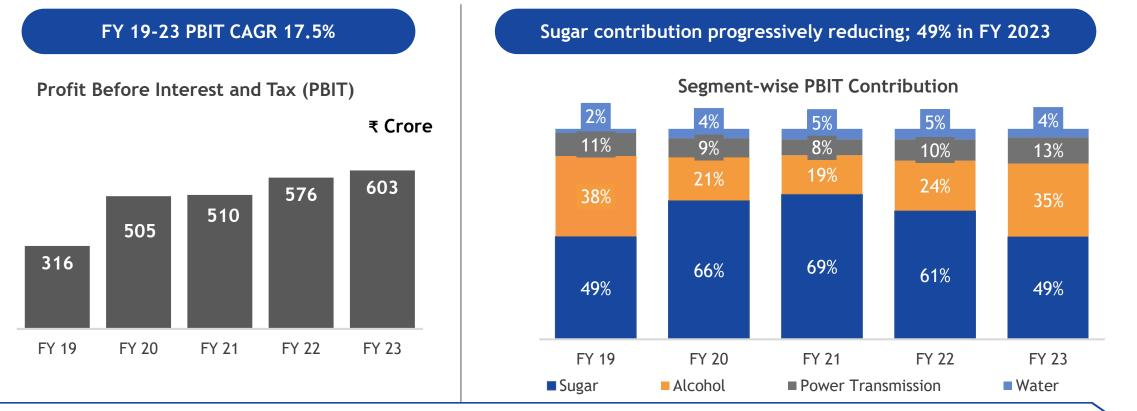
Revenue growth of 19.0% p.a. during FY 2019-2023 with increasing contribution from non-sugar businesses

Note: * Revenue from Operations (Gross) include Excise duty of ₹ 693.26 crore in FY 23, ₹ 403.10 crore in FY 22 and ₹ 29.18 crore in FY 21 on account of IMIL sales

Percentages calculated on Net Revenue from Operations excluding aforesaid excise duty. Intersegmental revenue adjusted from Sugar as these are largely due to sale of sugar by-products

PROGRESSIVELY INCREASING PROFITABILITY WITH **HEALTHY CONTRIBUTION FROM NON-SUGAR BUSINESSES**



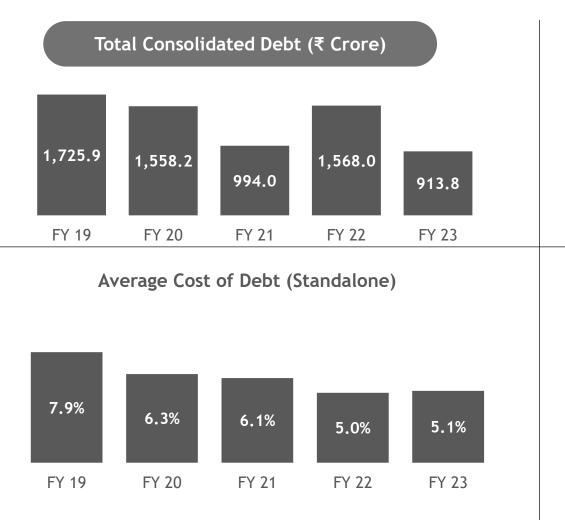


PBIT growth of 17.5% p.a. during FY 2019-2023

Note: In FY 19, distillery profitability was higher due to increase in operating days and higher capacity utilisation which resulted in higher production by 80% and corresponding increase in sales volume. The higher profitability was also contributed by lower raw material prices.

STRONG BALANCE SHEET POSITION





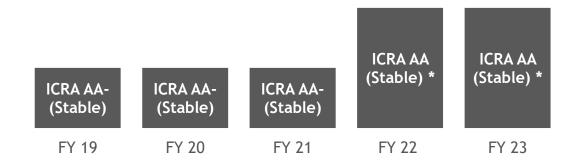
Note: Lower debt to equity in FY 23 due to substantial exceptional income during the year

 Total Consolidated Debt To Equity (x times)

 1.51
 1.16
 0.64
 0.82
 0.32

 FY 19
 FY 20
 FY 21
 FY 22
 FY 23


Long-term credit rating



Note: *Upgraded to ICRA AA- (Positive) on April 6, 2021 and further upgraded to ICRA AA (Stable) on November 23, 2021. Reaffirmed on March 24, 2023

CREATING SHAREHOLDER VALUE





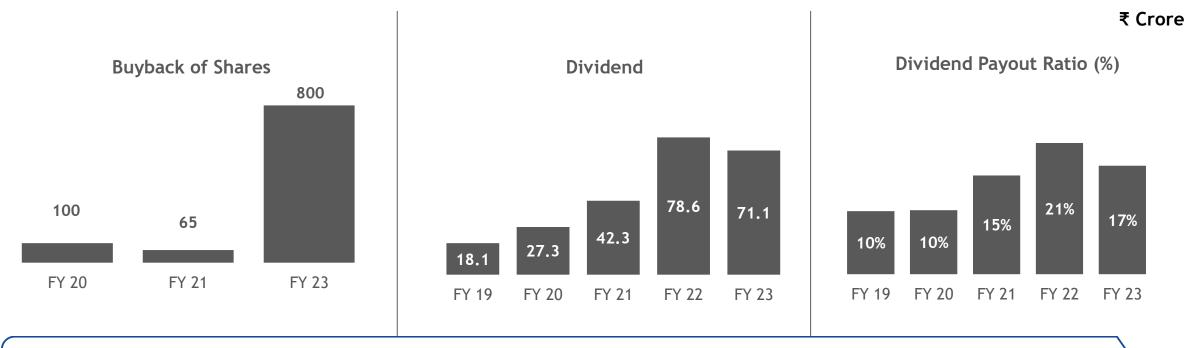
Healthy mix of investments in business for future growth and returns to shareholders

Note: Based on Standalone Statement of Cash Flows from FY 19 to FY 23

*Capital Expenditure: Purchase of property, plant and equipment and intangible assets, net of term loans availed/paid

ENHANCING SHAREHOLDER RETURNS THROUGH COMBINATION OF BUYBACKS & DIVIDENDS





Past history of returning cash through combination of dividend and buybacks In FY 23, Buyback of ₹ 800 crore and Final Dividend of 325% per equity share distributed

Dividend Policy: Payout ratio of the dividend is in the range of 15-25% of the normal business income after deduction of tax

Note: The Company completed buyback of ₹ 100 crores, ₹ 65 crores and ₹ 800 crores in August 2019, August 2020 and February 2023 respectively. Buybacks under FY 20 and FY 21 were announced in preceding year. Dividend and buyback amounts are excluding taxes





Higher Blended Sugar Realisations	 Blended sugar realisations have increased by 5.8% in H1 FY 24 over corresponding previous period due to high domestic and export realisations
	• Alcohol sales of 9.4 crore litres, an increase of 11.1% over corresponding previous period
Robust Alcohol Sales	resulting in increase in net turnover of Alcohol business by 20.5% during H1 FY 24
Improved Revenue and Profitability in Power Transmission	 Highest-ever quarterly revenue and profitability in Power Transmission business in Q2 FY 24, driving robust H1 FY 24 growth of 44.8% and 58.2% respectively, over previous corresponding period to reach ₹ 132.55 crore and ₹ 47.26 crore in half-year revenues and segment results
Water business wins the bid of RUDSICO, Greater Jaipur	• During the quarter, Water business has won the bid of RUDSICO Greater Jaipur under Joint Venture agreements with Triveni as the lead partner. The Letter of Intent (LOI) for the same was received in October 2023. Triveni share in the contract is ₹ 355 crore (including O&M, GST, etc.)

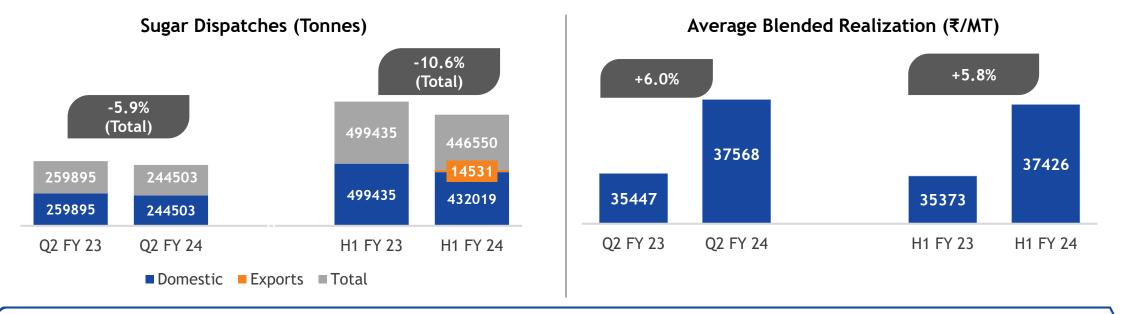


₹ Crore

	Q2 FY 24	Q2 FY 23	Change %	H1 FY 24	H1 FY 23	Change %
Revenue from Operations (Gross)	1,617.38	1,471.62	9.9	3,049.64	2,833.10	7.6
Revenue from Operations (Net of excise duty)	1,408.84	1,345.89	4.7	2,606.78	2,571.56	1.4
EBITDA	75.28	57.09	31.9	212.40	180.84	17.5
EBITDA Margin	5.3%	4.2%		8.1%	7.0%	
Share of income from Associates	(0.17)	7.96		(0.20)	16.33	
Profit Before Tax (PBT) Before Exceptional Items	39.16	24.48	60.0	130.16	113.16	15.0
Exceptional Items- income/(expense)	-	1,401.20		-	1,401.20	
Profit Before Tax (PBT) After Exceptional Items	39.16	1,425.68	-97.3	130.16	1,514.36	-91.4
Profit After Tax (PAT)	29.11	1,387.76	-97.9	96.72	1,454.21	-93.3
Other Comprehensive Income (Net of Tax)	(0.03)	0.31		0.44	(1.43)	
Total Comprehensive Income	29.08	1,388.07	-97.9	97.16	1,452.78	-93.3
EPS (not annualised) (₹/share)	1.33	57.40	-97.7	4.42	60.15	-92.7

SUGAR: IMPROVED BLENDED REALISATIONS

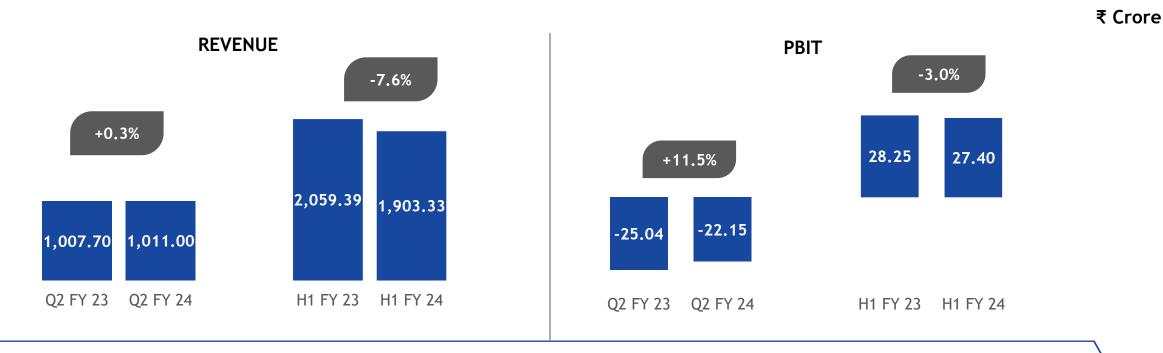




- Lower domestic dispatches due to lower allocations as compared to previous corresponding period.
- Blended sugar realisations increased by ~6% both in quarter and half year over corresponding previous periods due to high domestic and export (only in H1 FY 24) realisations
- The sugar inventory as on September 30, 2023 was 18.99 lakh quintals, which is valued at around ₹ 33.6/kg

SUGAR: IMPROVED PROFITABILITY



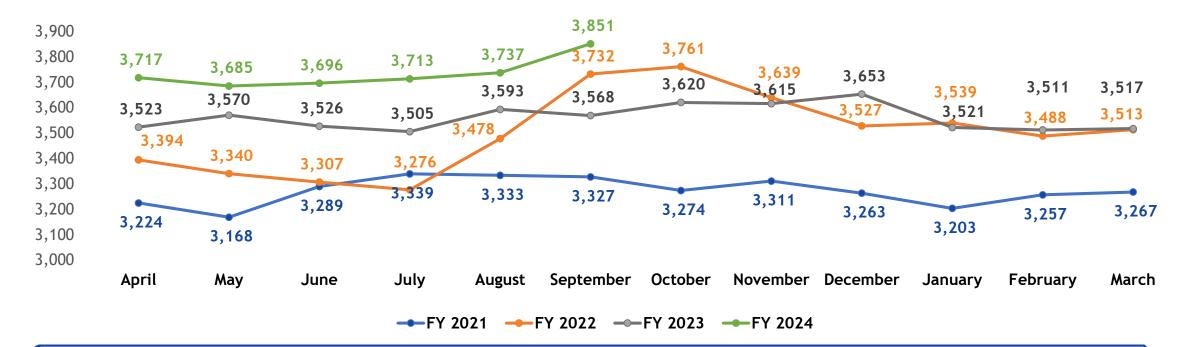


- Lower turnover in the Sugar business of 7.6% in H1 FY 24 due to lower domestic dispatches as compared to previous corresponding period.
- Additional liability against levy molasses has been provided in Q2 FY 24. Out of the total impact of
 ₹ 18.2 crore for the full year (net of provisions previously made for estimated increase), impact
 of ₹ 12.1 crore has been considered up to September 30, 2023.

SUGAR: HEALTHY DOMESTIC SUGAR REALISATIONS SUPPORTED BY PREMIUM PRODUCT MIX



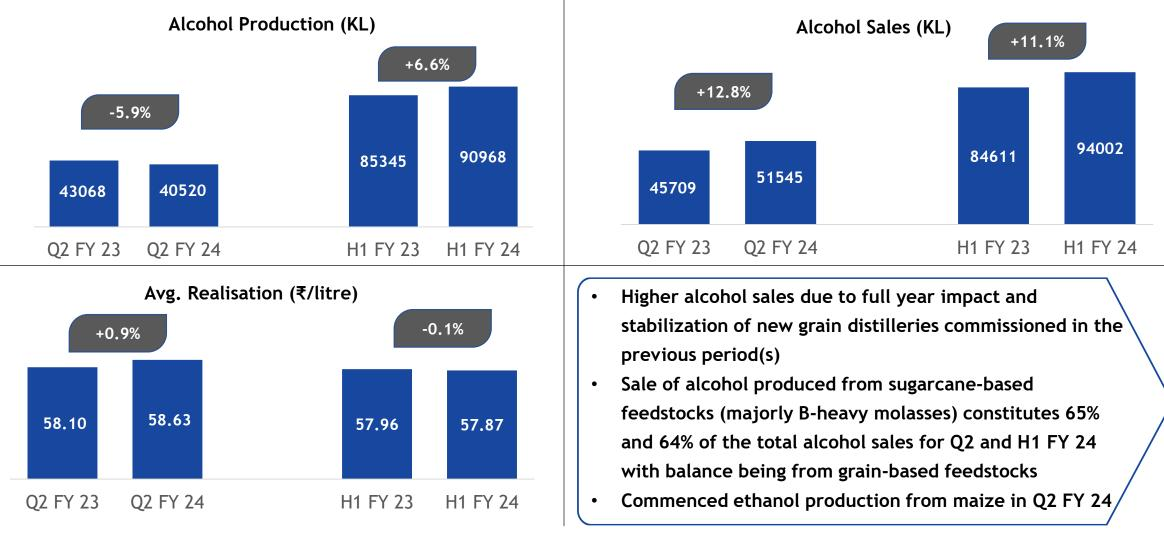
Triveni Sugar Realisation (Domestic) (₹/Quintal)



- Improved realisations over last two years; strong realisations in H1 FY 24
- Expect sugar prices to stay firm during the year

ALCOHOL: ROBUST SALES VOLUMES



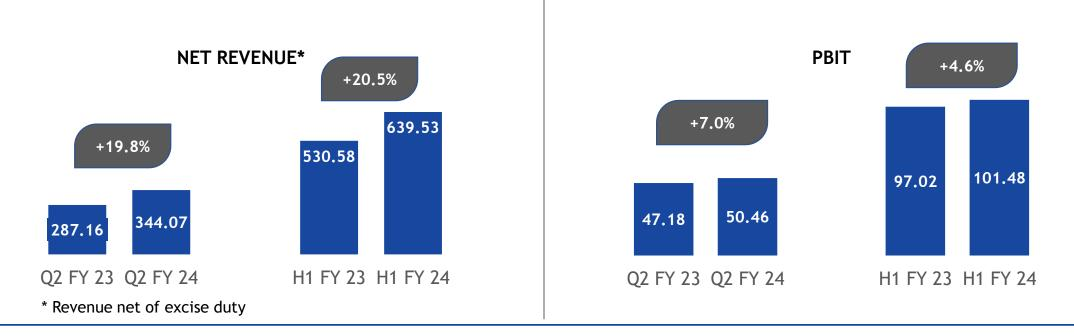


Note: Q2 / H1 FY 23 realisation includes relief announced by Oil Marketing Companies from June 1, 2022



₹ Crore

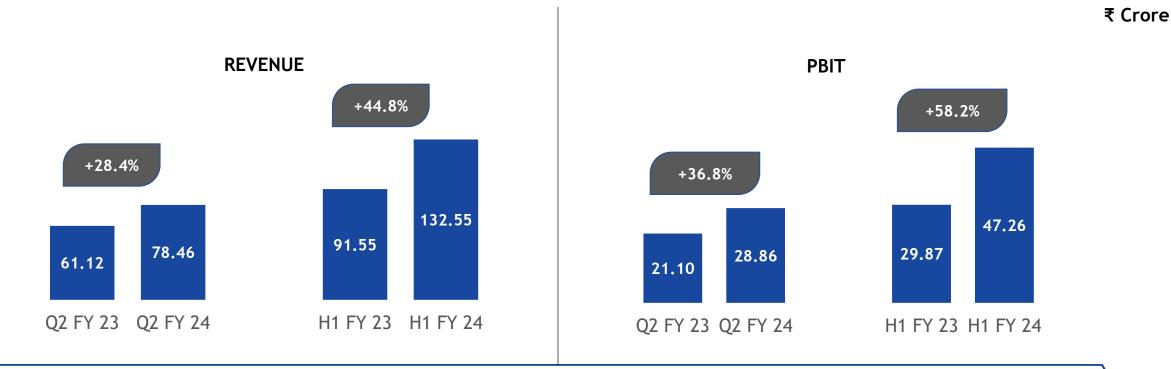
ALCOHOL: IMPROVED TURNOVER



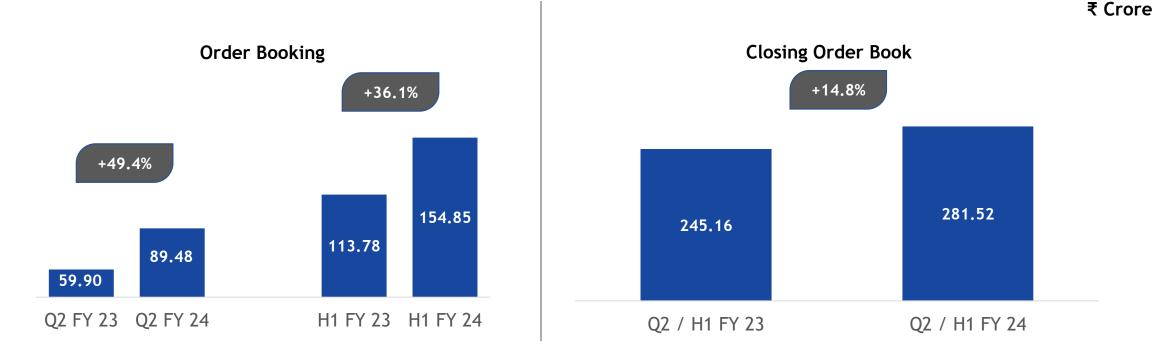
- Net turnover was boosted by higher alcohol sales, higher Distillers Dried Grain Solubles (DDGS) sales and higher volumes in the IMIL business
- Ethanol constituted 94% and 93% of alcohol sales during Q2 FY 24 and H1 FY 24 respectively, as compared to 95% and 95% in the corresponding periods last year

POWER TRANSMISSION: CHARTING NEW HIGHS





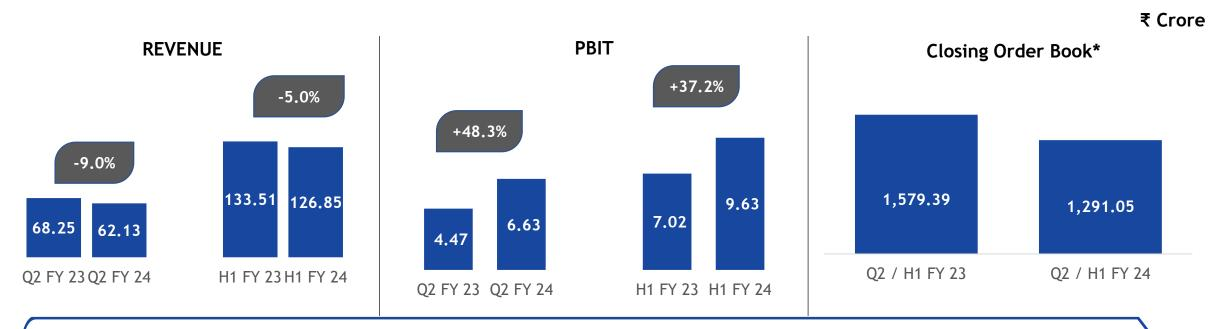
- Increase in H1 FY 24 turnover and profitability (PBIT) by 44.8% and 58.2% respectively driven by domestic sales across OEMs
- Defence business received an order worth ₹ 18 crore for supply of propulsion gearboxes for the Fast Patrol Vessels of Indian Guard. This marks the entry of this business in the marine gearbox segment.



- Growth in order booking during the quarter is driven by growth witnessed across key sectors such as steel, oil & gas and customer segments such as steam turbines, compressors, pumps
- Outstanding order book as on September 30, 2023 stood at ₹ 281.52 crore including long duration orders of ₹ 138.94 crore

WATER: CLOSING ORDER BOOK REMAINS ROBUST





- Revenues declined due to delay in execution in certain projects
- The business is actively targeting foreign projects wherever it possesses the pre-qualifications and funding is ensured through multilateral and reputed agencies
- Long duration O&M orders in hand as on September 30, 2023: ₹ 891.95 crore

Note: These results are based on consolidated results including wholly owned SPV executing Mathura Project awarded by National Mission of Clean Ganga (NMCG) under Namami Gange Programme and PALI ZLD Pvt. Ltd.

*Including long duration orders for Operations & Maintenance (O&M)









SUGAR

GLOBAL SUGAR OUTLOOK

- Global Sugar Balance Sheet pointing to deficit : International Sugar Organisation (ISO) forecasts a global sugar deficit of 2.12 million tonnes in SS 2023-24.
- Robust sugarcane crop and sugar production expected in Brazil: For the 2023-24 season, International reports estimate sugar production (April-March) to be well over 40 million tonnes, which is expected to keep the global trade balanced.
- International sugar prices at all-time highs: As on October 25, 2023 the NY #11 front month contract was trading at record levels of US 27.8 cents/lb. London #5 prices are also the highest in the last ten years and currently trading at \$749.40 per tonne.





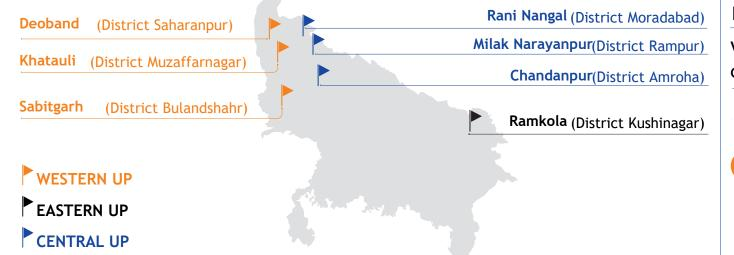
DOMESTIC SUGAR OUTLOOK

- Healthy acreage and rainfall in Uttar Pradesh: In SS 2023-24, area under sugarcane in Uttar Pradesh is up 3% Y-o-Y and with satisfactory rainfall along with good condition of the crop, yields are expected to improve for the season.
- Lower Production expected in Maharashtra and Karnataka: However, poor rainfall patterns have led to large cane acreage abandonment in other major sugarcane producing states of Maharashtra and Karnataka, which is likely to result in lower sugarcane output in these states.



OUR SUGAR BUSINESS PROFILE

Strategic Manufacturing Presence



We manufacture 🛛 🌔

Refined sugar for high-grade end users

Various grades of pharmaceutical sugar, which can be customised as per user requirements

We supply to

Multinational soft drink companies

Confectionery manufacturers

Breweries

Pharmaceutical companies

Dairies and ice cream producers

We also supply high-quality crystal sugar from some of our non-refinery units to large institutions, which fetches a premium for the Company.



THE TRIVENI USP

- Strategic Location: Presence in Western and Central UP which has one of the best cane area with high yields and water availability. Strong farmer relations, timely sugarcane payment resulting in high drawl rates and good cane productivity
- Strong recovery: The Company has one of the best recoveries in the state of Uttar Pradesh
- **Product Mix and Price Benefit:** Production capacity of ~60% refined sugar, coupled with the high-grade pharmaceutical quality sugar produced, helps secure higher realisations
- **Prestigious Customer base:** Key supplier to major multinational soft drink companies, leading confectionery manufacturers, breweries, pharmaceutical companies, dairies and leading ice cream producers.
- 335K+ farmer relationships





STELLAR SUGAR BUSINESS PERFORMANCE YEAR AFTER YEAR



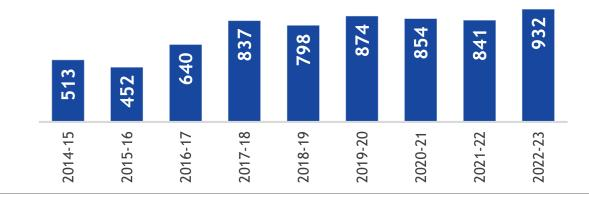


Area under Sugarcane (Lakh Hectares)

Sugar Produced (Lakh Quintals)







Gross Recovery (%)



Note: Data for Sugar Seasons; Gross recoveries (after adjustment on account of B-heavy molasses and syrup diversion) Recent crush and recoveries impacted by climatic factors across the state of UP; Triveni amongst the leaders in peer group

SUGARCANE DEVELOPMENT PROGRAMME

- Significant focus on Yield improvement through various agronomic interventions (e.g. wide spacing, trench planting, etc.)
- Emphasis on before wheat planting has led to an overall increase in its area, providing higher time in the field to the spring planted sugarcane
- Active engagement with farmers: Development of very large number of model demonstration (demo) plots with 40-50% higher yields, for neighbouring farmer visits to understand know-how on yield enhancement activities, which can be replicated in own plots with an objective on yield and thereby income enhancements
- Soil Health Improvement: Application of balanced dosage of fertilizers & nutrients as per soil analysis reports and recommendations
- **Crop Protection** from different Pests & Diseases using a structured surveillance programme. **Farm implements and mechanization** for enhancing inter-cultural operations, etc.
- Various digital initiatives towards sugarcane development programme

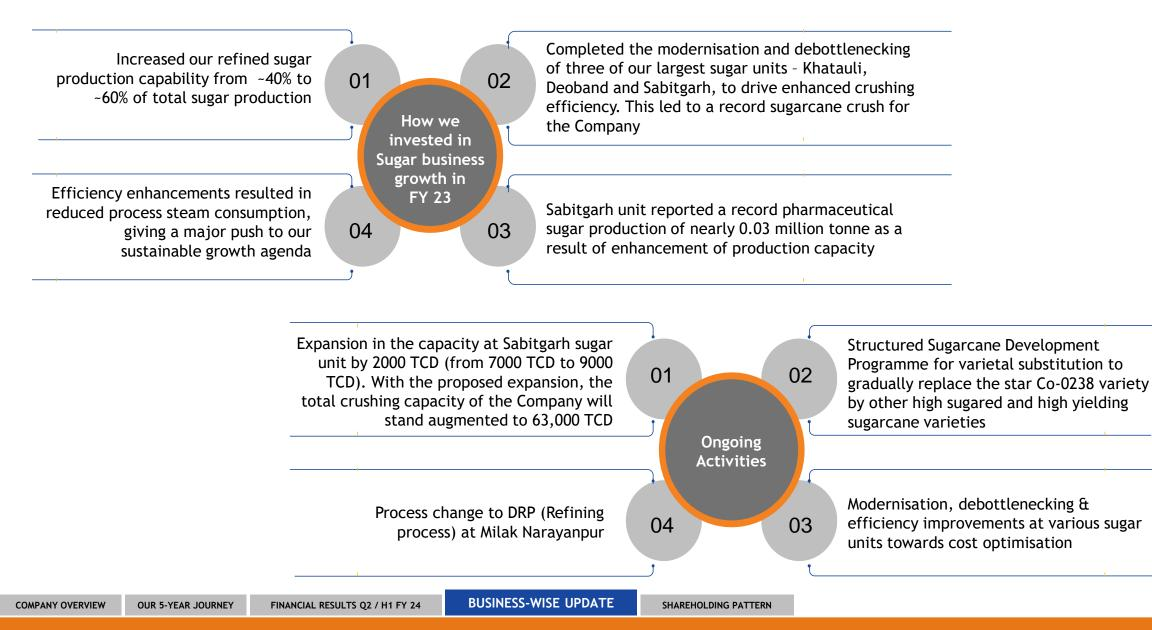




OUR SUGAR BUSINESS INITIATIVES



36



TRIVENI BRANDS: GETTING FUTURE READY

- Triveni sees a bright future for branded sugar in India, set to grow at double digit CAGRs over the next 5 years
- Tremendous scope to bring to market higher grade and quality offerings with premiumization trends
- Focus on high quality products under trustworthy brands with an omni channel sales & distribution strategy while maintaining a lean structure
- Triveni Sugar brings to market Premium White Crystal Sugar, High Grade Brown Sugar and SweetLite (A stevia blended product) - all in the premium priced zone
- North India's largest contract manufacturing business around private label sugar
- FY 23 revenue of Triveni brands @ ₹ 133 crore









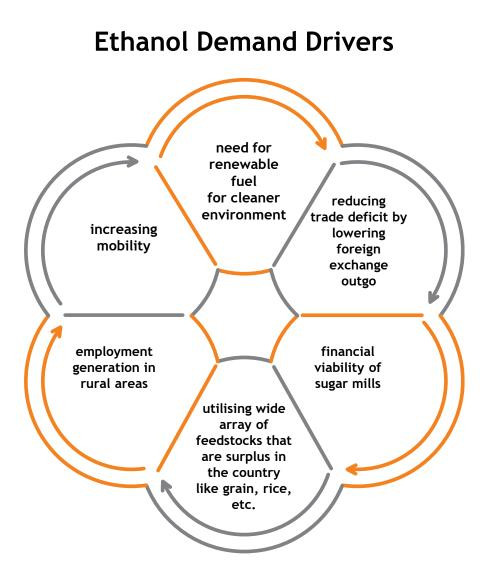




ALCOHOL

ALCOHOL SEGMENT DRIVEN BY ETHANOL DEMAND

- Government actively promoting the production and blending of fuel ethanol with petrol, and has targeted 20% blending under Ethanol Blended Petrol (EBP) Programme by 2025 or EBP20
- To achieve the target of 20% blending by 2025, ~1,000+ crore litres of ethanol will be required.
 With ~300+ crore litres for other usage, there is need to create capacity of ~1,700 crore litres, assuming plants operate at 80% efficiency.*



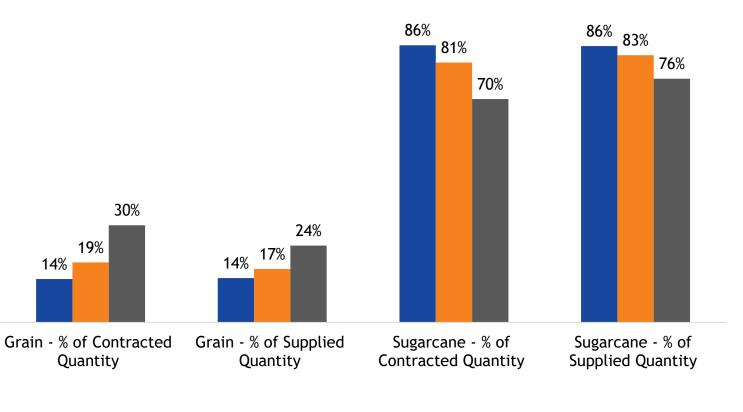
* Source: May 2023 comments from Food and Consumer Affairs Ministry



SUGARCANE - THE MAINSTAY OF THE ETHANOL BLENDING PROGRAMME

- Ethanol from sugarcane route continues to dominate and contributes higher percentage in terms of supplied quantities as compared to contracted quantities.
- We believe sugarcane will remain the major contributor to the production of ethanol under EBP20.
- Triveni: Sale of alcohol produced from grain commenced in FY 23 and accounted for 25% and 36% of total sales volumes in FY 23 and H1 FY 24, with the balance from sugarcanebased feedstocks

India Ethanol Scenario



■ ESY 20-21 ■ ESY 21-22 ■ ESY 22-23*

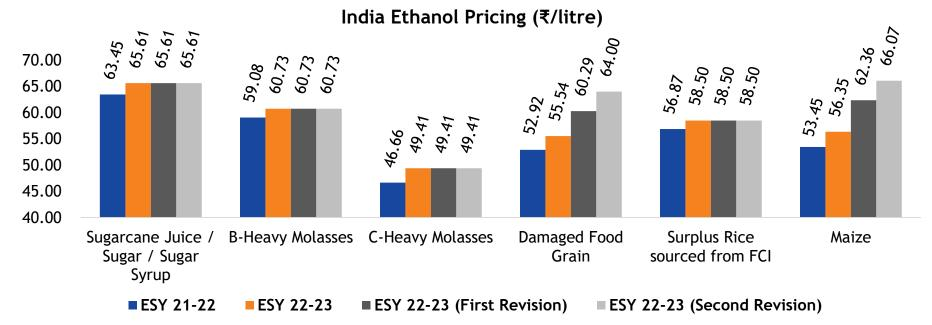
Note: *ESY 22-23 is Dec-22 to Oct-23 i.e. 11 months. Data for ESY 22-23 till October 16, 2023)



CONTINUED ETHANOL PRICING IMPROVEMENTS



- Government has been incentivizing the industry through supportive ethanol prices under the EBP Programme
- Prices were revised for Ethanol Supply Year (ESY) 2022-23, including two revisions in August 2023 for Damaged Food Grains and Maize, following the suspension of Surplus Rice from FCI
- We believe that to achieve the aggressive blending targets more support is needed especially for sugarcane juice/syrup and grain as feedstocks



Note: Ethanol Supply Year (ESY) has also been redefined as a period of ethanol supply from 1st November of a year to 31st October of next year from 1st November 2023 onwards. In view of the above change in ESY period, the ESY 22-23 period will be considered from 1st December 2022 to 31st October 2023 i.e. 11 months

OUR ALCOHOL BUSINESS STRENGTHS

- Flexibility of both feedstock (grain/sugarcane based) and product mix (ethanol/ENA/Rectified Spirit, etc.) to optimize production and profitability based on economics
- High operational efficiencies with continuous focus on the same to further improve recoveries and reduce supplementary fuel
- Full capacity utilization to maximize production
- High adherence to Environment, Health, Safety and Sustainability standards
- Modern & Efficient Technology employed to achieve Zero Liquid Discharge (ZLD)





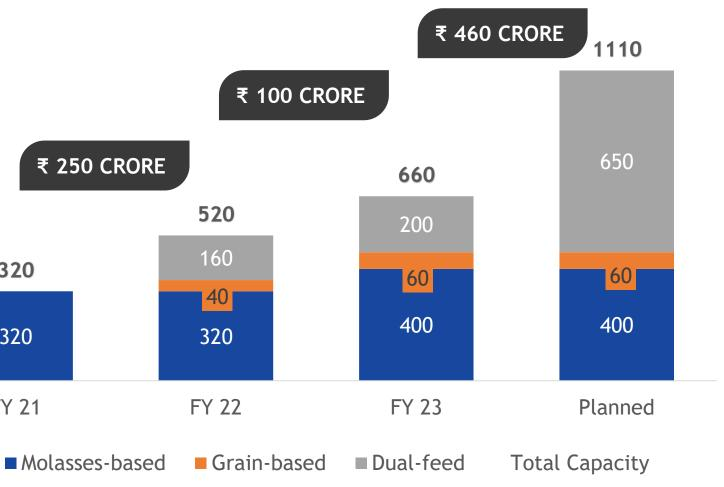
320

320

FY 21

TIMELY AND EFFICIENT INVESTMENTS TO INCREASE **DISTILLATION CAPACITIES**

- Triveni has been at the • forefront of setting up distillation capacities in a timely and efficient manner
- Short timeframe in setting ٠ up large scale distilleries utilizing the entire range of established feedstocks has been a key strength





In KLPD

OUR ALCOHOL BUSINESS INITIATIVES



How we maximised Alcohol potential in FY 23

Scaled up our distillation	Enhanced potential for	MNP distillery unit	On time commissioning of the MZN grain distillery,
capacities to 660 KLPD to	using grain as feedstock	was commissioned	helping to leverage the product flexibility to
meet the increased demand	through a dedicated grain	in time, leading to	produce Ethanol as well as superior quality ENA,
for ethanol and meet our	facility and a multi-feed	100% capacity	which was supplied to IMFL manufacturers across
production targets for FY 23	distillery	ramp-up	U.P. and also utilised for captive consumption

Our ongoing initiatives in Alcohol business

		—	• • • • • • • • • • • • • • • • • • •
Overall capacity will be further expanded to 1110 KLPD through two new multi- feed distilleries in Rani Nangal and Sabitgarh	Focus on maximising production with different feedstocks be it grain, maize, molasses, etc.	Enhancing various value adding propositions through sale of DDGS, potash- rich fly ash, CO2	Enhancement of sugarcane availability: Higher sugarcane crush will boost availability of sugarcane derived feedstock for distillery operations

OUR VALUE ADDED PROPOSITION: DISTILLERS DRIED GRAIN SOLUBLES (DDGS)

Facilities at Milak Narayanpur & Muzaffarnagar to help us enhance our value proposition through their partial/full operations on grains

- The by-product of grain-based operations, DDGS, is a protein rich product derived from grains after converting starch in fermentation with yeast to produce Ethanol
- It provides a good amount of protein, fibres and other nutrients, and is a food supplement for poultry, cattle feed, livestock, aquatic products, etc.
- With no branded DDGS currently in the market, the potential for boosting our revenues and enabling profitability with high quality DDGS
- Income from DDGS as a by-product translates to contribution of ₹ 8-12/liter of alcohol leading to significant offset of raw material and conversion cost





OUR VALUE ADDED PROPOSITION: FLY ASH

- The process of conversion of molasses to ethanol generates spent wash (an effluent) which upon concentration is called Slop, further used as fuel in the Incineration boilers which leads to fly ash generation which is rich in potash
- We supply this fly ash rich in potash for additional revenues, wherein the customer converts the same to produce Potash derived from Molasses (PDM) and sells as potassic fertilizer as per Fertilizer Control Order.





OUR VALUE ADDED PROPOSITION: CO₂

- In the fermentation process of alcohol manufacturing, carbon dioxide is generated as a by-product. This carbon dioxide can be captured, purified, liquified and put into cylinders or converted into dry ice.
- The Company has a carbon dioxide capturing unit at its Sabitgarh distillery on a BOO basis for which we are paid for the raw carbon dioxide to earn additional revenues. Exploring the possibilities of installing 2 more plants in units
- This is an initiative towards Environment, reduction of emission of Green House Gases (GHG). New opportunities on carbon sequestration by capturing CO₂ and storing / injecting underground for mineral value are also being explored









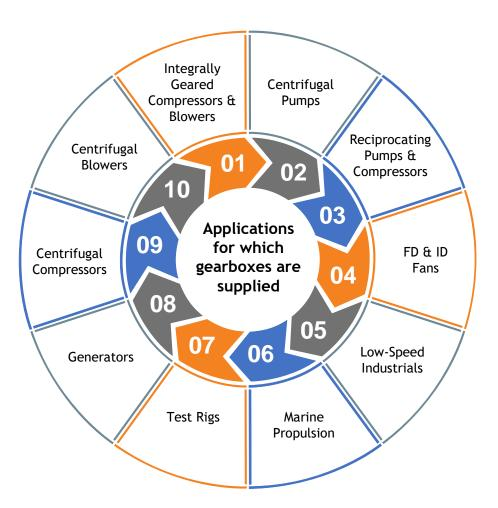


POWER TRANSMISSION

DIVERSE PRODUCT & SOLUTIONS PORTFOLIO

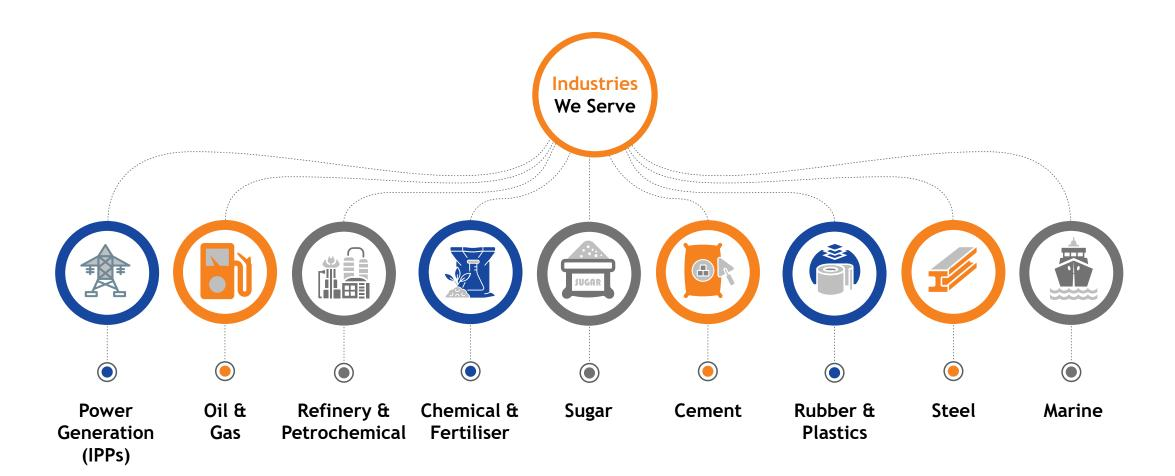
- High power & high speed gears designed for steam turbines, gas turbines, compressors, pumps, blowers, and other special purpose industry applications
- Niche low speed gearboxes for mini hydel turbines, steel mills, sugar mills, rubber mixers and extruders, cement mills, thermal plants, plastics etc.
- Marine gearing solutions
- Spares and Aftermarket solutions
- Naval and Defence products





SERVING A MULTITUDE OF INDUSTRIES





Note: Sample list

ENABLING OEMS CONSISTENTLY



>50,000 MW globally installed gears capacity



Steam Turbines

COMPANY OVERVIEW



Gas Turbines



Centrifugal Compressors



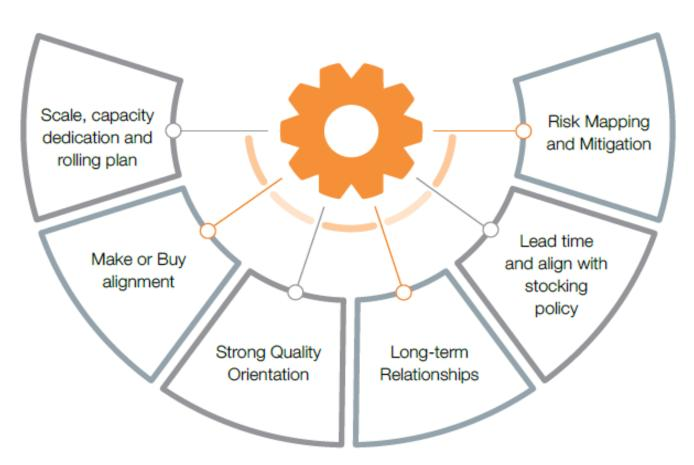
Reciprocating Compressors



MULTI-PRONGED STRATEGY IN POWER TRANSMISSION BUSINESS

Pillars of our strategic approach:

- World-class technology
- Automation & Digitalisation
- Associations & tie-ups
- Cost management & efficiencies



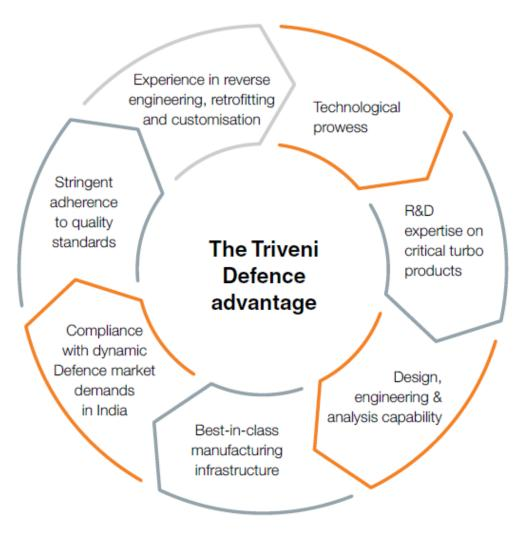


FORAY INTO DEFENCE

Our Defence Portfolio:

- Propulsion Gearboxes and other critical gearboxes
- Critical Turbo and Motor-driven Pumps
- Gas Turbine Generators for auxiliary power
- Steam Turbines to complex Turbo-Auxiliaries
- Propulsion System Integration
- Propulsion Shafting
- Solutions for Steering Systems / Stabilisers





POWER TRANSMISSION BUSINESS HIGHLIGHTS

- Among the largest engineered to order turbo gear manufacturer
- Largest domestic market share across OEMs & Patronised by global OEMs across application spectrum like STG/GTG/ Compressor / Pumps / Blower / ID-FD Fans
- One of the few companies globally catering to AGMA & API standards and supplying gearboxes to hazardous and sub-zero temperatures
- Centred on Operational Excellence: Integrated plant located in Mysuru, Karnataka with state of the art infrastructure
- Industry leading Product delivery cycle: Ranging from few weeks to 6 months for full gearboxes
- Strong focus on value engineering, low cost manufacturing, R&D for new product and expertise in reverse engineering & replacement solutions
- **Providing critical technology** and engineered solutions on multiple fronts to Indian Navy and Indian Defence industry





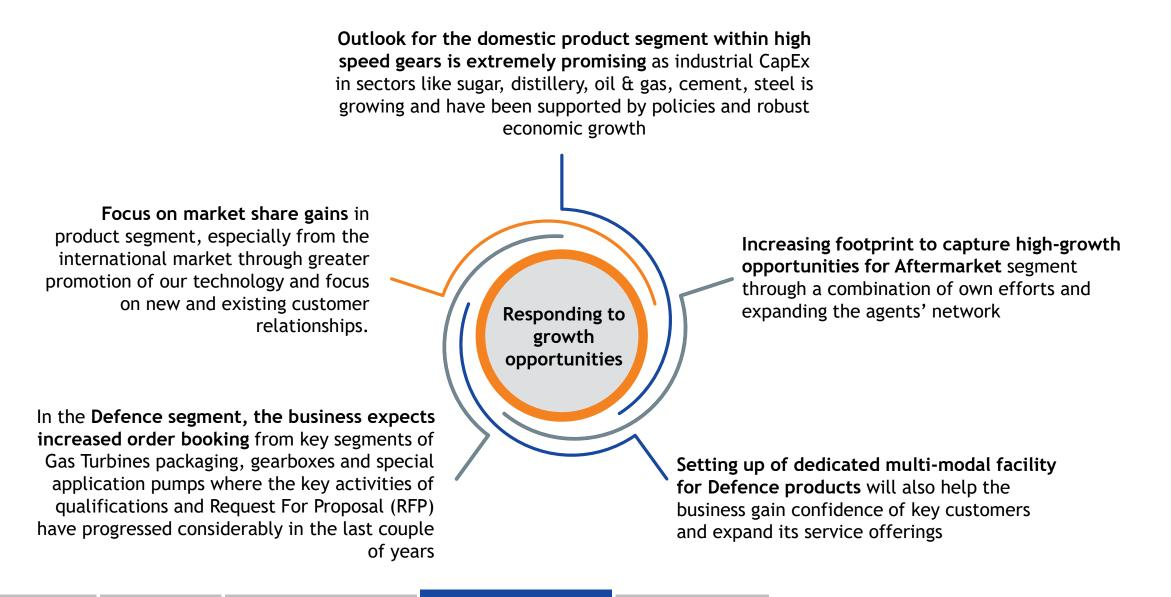
POWER TRANSMISSION BUSINESS INITIATIVES



Gearing for future growth New bay proposed to be set Ongoing expansion of up along with a large power transmission grinder, hobber and other business at cost of ₹ 180 supporting machines & crore for setting up a equipment for power new multi-modal facility, transmission and defence Investment in dedicated to Defence products etc. to enhance technology and products the capacity from ₹ 250customer crore to ₹ 400 crore acquisition Expansion includes establishment of a new bay for a new gear shaft at the existing facility at Mysuru, to expand the total capacity

POWER TRANSMISSION BUSINESS OUTLOOK











WATER SOLUTIONS

WATER & WASTEWATER OPPORTUNITIES AND THE WAY FORWARD

- Global water crisis: Increased demand for water resources, more than 2 billion people globally live in water stressed countries. Situation is getting worse with climate change
- Water is undervalued, and proper incentives are not in place to use water resources efficiently
- Indian Government along with State Governments focusing on making country's water secure
- Surface wastewater discharge norms revised as per National Green Tribunal (NGT) order and high potential for rehabilitation of existing & new STP's
- Promulgation & promotion on PAN India Government policies to utilize tertiary treated water from sewage / effluent treatment plants
- Desalination being promoted in coastal regions of Tamil Nadu, Gujarat and water deficit coastal Regions





LEADING SOLUTIONS PROVIDER FOR EFFICIENT WATER MANAGEMENT FOR INDUSTRIAL, MUNICIPAL, URBAN APPLICATIONS



We are committed to contributing sustainable solutions that lead to environmental protection with an enhanced quality of life.



Key Highlights

- Wide range of innovative water/wastewater treatment solutions across all major water usage segments
- Customised, sustainable solutions/services
- Modes of Operation:
 - End-to-end Turnkey / EPC offerings
 - Build, Own, Operate, Transfer (BOOT) model
 - Private Public Partnership (PPP)
- Efficient total water management across the water cycle
- Track record of executing some of the largest projects in India

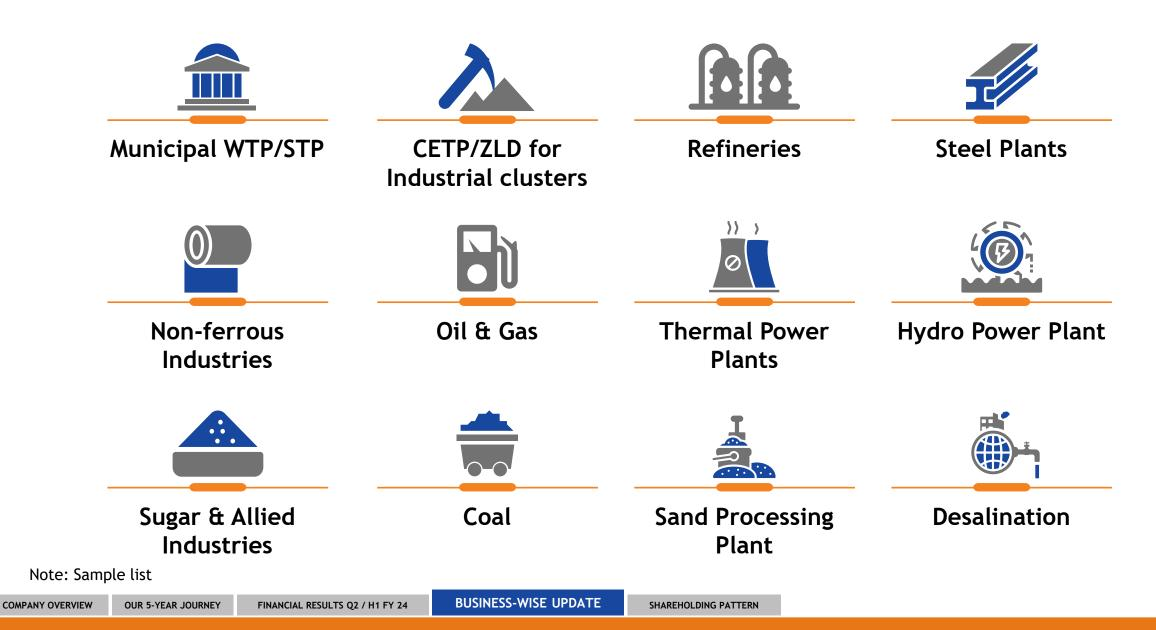
12,000+ Million Litres Per Day (MLD) Water treated

1,200+ installations successfully operating across India

More than 100 projects in municipal and industrial areas successfully executed

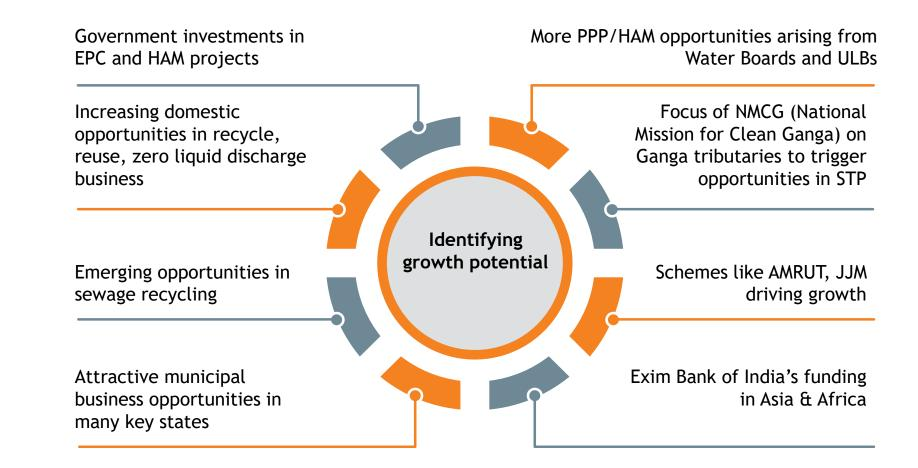
SERVING A WIDE VARIETY OF INDUSTRIES





WATER BUSINESS GROWTH DRIVERS





SELECT ON GOING WATER & WASTEWATER PROJECTS

- Awarded the Pali HAM/PPP project
- Awarded an EPC Project in Bangladesh under a joint-venture with a local company
- Awarded the Bhiwadi 6 MLD Zero Liquid Discharge project
- 205 MLD STP (3 Phases) at Kondli based upon new NGT norms for Delhi Jal Board funded by JICA, under YAP(III) package K3
- 210 MLD WTP at Greater Noida for Greater Noida Industrial Development Authority
- Water & Sewerage system for 6 Islands in Maldives including RO for Govt Of Maldives funded by Exim Bank of India



WATER & WASTEWATER DEVELOPMENTS AND THE WAY FORWARD

- After achieving success in Maldives and Bangladesh, Water business is trying to expand activities in overseas markets
- Domestic market opportunities are increasing in Recycle & Reuse of wastewater and water business is equipped to target this market.
- Business is also exploring Public Private Partnership (PPP) opportunities for Sewage Treatment Plant (STP) recycling.
- Municipal business opportunities are looking attractive in many key states such as Karnataka, UP, Punjab, Delhi, Telangana, and Maharashtra.
- Outlook is positive for EPC and HAM projects driven by large investments by Governments, both at state level and at central. Market is witnessing increasingly more & more projects under Public Private Partnership (PPP) HAM model and the Company would widely participate in this business segment.



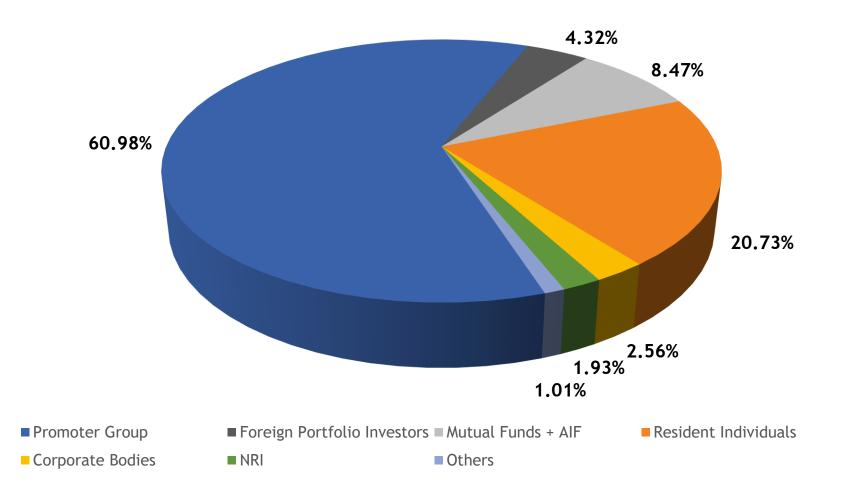






SHAREHOLDING PATTERN





Note: For the quarter ending Sep 30, 2023. Others comprise of Clearing members, HUF, Trust, IEPF, Key Managerial Personnel, etc.

INVESTORS CONTACT



Surabhi Chandna Triveni Engineering & Industries Ltd. Tel. +91 120 430 8000 Fax : +91 120 431 1010 ir@trivenigroup.com www.trivenigroup.com

Gavin Desa/ Rishab Brar Citigate Dewe Rogerson Tel: +91 22 66451237/1235 gavin@cdr-india.com / rishab@cdr-india.com



SAFE HARBOUR/LEGAL DISCLAIMER



Some of the statements in this presentation that are not historical facts are forward looking statements. These forward-looking statements include our financial and growth projections as well as statements concerning our plans, strategies, intentions and beliefs concerning our business and the markets in which we operate.

These statements are based on information currently available to us, and we assume no obligation to update these statements as circumstances change. There are risks and uncertainties that could cause actual events to differ materially from these forward-looking statements. These risks include, but are not limited to, the level of market demand for our services, the highly-competitive market for the types of services that we offer, market conditions that could cause our customers to reduce their spending for our services, our ability to create, acquire and build new businesses and to grow our existing businesses, our ability to attract and retain qualified personnel, currency fluctuations and market conditions in India and elsewhere around the world, and other risks not specifically mentioned herein but those that are common to industry.

Further, this presentation may make references to reports and publications available in the public domain. Triveni Engineering & Industries Ltd. makes no representation as to their accuracy or that the company subscribes to those views / findings.

COMMONLY USED TERMS



Term	Definition	
AGMA	American Gear Manufacturers Association (AGMA)	
Alcohol	Colourless liquid produced by natural fermentation of sugary feedstocks and used as an intoxicating constituent of	
	potable spirits, industrial solvent and as fuel	
API	American Petroleum Institute	
ASP	Activated Sludge Process	
Bagasse	Cane fibre leaving cane mill after extraction of juice	
B-Heavy Molasses	These are molasses produced from 2nd stage (B-massecuite) pan boiling during production of sugar	
BNR	Biological Nutrient Removal	
BOD	Biological oxygen demand	
Cane development	Activities for improving quality and quantity of cane in sugarcane command area of factory	
Cane yield	Cane produced per acre/hectare	
C-Heavy Molasses	Also known as final molasses, blackstrap molasses, treacle. This is the end by-product of the processing in the	
	sugar factory.	
COD	Chemical oxygen demand	
Co-product	Products of the sugar industry essentially e.g. bagasse, press cake, molasses, simultaneously produced during	
	sugar production	
Co-generation	Production of electricity and usable steam in same plant	
CSR	Corporate Social Responsibility	
DDGS	Distillers Dried Grain Solubles. A co-product of a grain ethanol facility which contains higher protein and is sold as	
	an animal feed, poultry and swine feed.	

COMMONLY USED TERMS



Term	Definition	
Denatured spirit	Ethanol that has additives to make it poisonous, bad tasting, foul smelling or nauseating to discourage its recreational consumption.	
Distillation	Process of separating alcohol from water via evaporation and condensation	
	Ethanol Blended Petrol. The EBP programme seeks to achieve blending of ethanol with petrol with a view to	
EBP	reducing pollution, conserve foreign exchange and increase value addition in the sugar industry enabling them to	
	clear cane price arrears of farmers.	
EHS	Environment, Health & Safety	
ENA	Extra Neutral Alcohol. Colourless food grade alcohol without any impurity, used in alcoholic beverages.	
Fly ash	Fine solid particles of ashes, dust and soot carried out from burning fuel	
Fuel grade ethanol or fuel ethanol	Ethanol used for blending in low concentration in gasoline	
Grain distillery	Distillery producing Ethanol / Alcohol using grain as a feedstock. Starch available in grain is converted with	
	enzymes to sugar and fermented with yeast to produce grain alcohol	
GTG	Gas Turbine Generator	
ID-FD	Induced Draft/Forced Draft	
IMIL	Indian Made Indian Liquor	
MBBR	Moving Bed Biofilm Reactor	
MEE	Multi Effect Evaporator	
MoEF & CC	Ministry of Environment, Forests & Climate Change	
Molasses	A co-product/by-product of sugar manufacturing process used mainly for ethanol production	

COMMONLY USED TERMS



Term	Definition	
Multi-feed distillery	Distillery producing Ethanol / Alcohol using various feedstocks such as sugarcane juice/syrup, grains, B-Heavy molasses, C-Heavy molasses	
NGT	National Green Tribunal	
O&M	Operations & Maintenance	
ОМС	Oil Marketing Companies	
Potable alcohol	Highly purified alcohol with very neutral odor and taste	
Rectified spirit	Alcohol of 95% concentration which is used for Industrial purpose as well as for manufacturing Potable Alcohol & Ethanol	
RO	Reverse Osmosis	
SBR	Sequencing Batch Reactor	
SLOP	Slop is the concentrated spent-wash which is an effluent generated during alcohol manufacturing in distilleries, which is used as fuel in incineration boilers	
Steam cycle	A process in which steam is generated in a boiler, produced steam is expanded through a turbine to extract mechanical work, steam is condensed into water and water is feed to the boiler to produce steam.	
STG	Steam Turbine Generator	
STP	Sewage Treatment Plant	
Sugarcane juice	Juice obtained from sugarcane after crushing it in mills	
Sugarcane syrup	Sugar solutions of higher concentration obtained after evaporating water of juice in evaporators	
WTP	Water Treatment Plant	
ZLD	Zero Liquid Discharge	



THANK YOU